

High Performance Cylinders

A Complete Guide To Intense Cylinder & Pendant Lighting



High Performance Pendants



Compatible With

Downlight Trims High Performance

TIR Optics Architectural

Deep Dimming

MX 3.5" Aperture Architectural Pendants

Built on the powerful MX platform, these pendants provide elegant, architectural illumination and discreetly complement any space. Modular ingenuity transforms the expansive options and performance of the award-winning MX downlight into round and square pendants.

Top Features

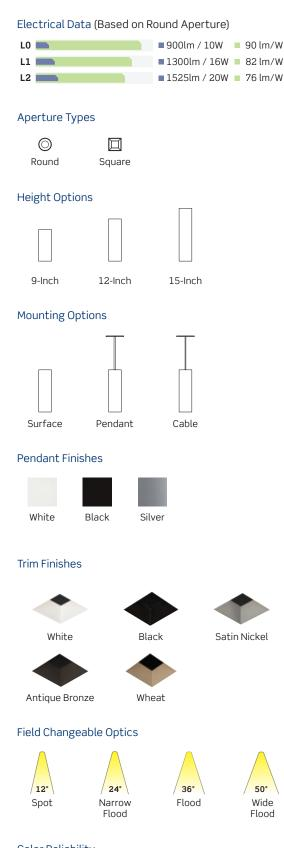
- Seamless design with no visible lines or hardware
- Field changeable optics, drivers and LED engines
- Unique flush surface mount with quarter turn adjustment for precise alignment

Dimming Options

- Forward / Reverse Phase
- 0-10V at 1%
- eldoLED 0-10V at 0.1% or 1%
- Lutron EcoSystem at 1%
- Lutron Hi-Lume at 1%
- DMX512 RDM at 0.1%

Mounting Types

- Cable: 24", 48" & 96" Cable Lengths
- Pendant: 12", 18", 24", 36" & 48" Lengths
- Surface Mount



Color Reliability









MXG2PRD2 12-Inch Pendant

MXG2PRD3 15-Inch Pendant



MXG2PRD1

9-Inch Pendant

MXG2PSD1 9-Inch Square Pendant



MXG2PSD2 12-Inch Square Pendant

MXG2PSD3 15-Inch Square Pendant

intense | LEVITON

Gravity™



Delivering Up To

7000 Lumens High Performance

Field Changeable Optics

Architectural

Deep Dimming

Gravity High Power Architectural Cylinders

Gravity cylinders are beautifully designed high performance LED downlights that offer a dynamic solution for high output illumination. Designed for use in a variety of architectural applications, Gravity cylinders provide uniform light distribution in a variety of environments from 10' corridors to 100' ceilings.

Top Features

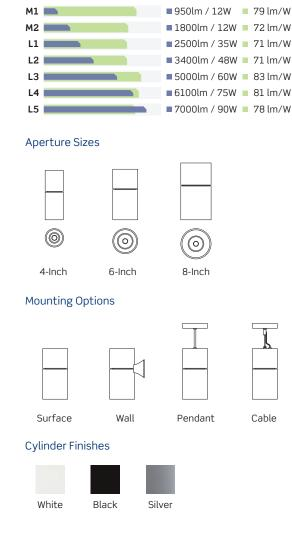
- High output single point source LED
- Field changeable optics, drivers and LED engines
- Tunable White and Warm Dim options available

Dimming Options

- 0-10V at 1%
- eldoLED 0-10V at 0.1% or 1%
- Lutron EcoSystem at 1% or 5%
- Lutron Hi-Lume at 1%
- eldoLED DALI at 0.1% or 1%
- DMX512 RDM at 0.1%

Mounting Types

- Aircraft Cable: 144" Cable Length
- Pendant: 12", 18", 24", 36", 48" & 96" Lengths
- Wall Mount
- Surface Mount



Electrical Data (Based on 6" Aperture)

Trim Finishes



Clear

Field Changeable Optics



20° 30° Narrow Spot Flood



50°

Wide

Flood









C	92 CRI 2700K (
	3000K

intense | LEVITON



IHOLC4DR

4" LED Cylinder



IHOLC6DR 6" LED Cylinder

IHOLC8DR 8" LED Cylinder



General Illumination Cylinders



Delivering Up To

3000 Lumens Efficacy Up To

96 Lumens Per Watt Standard

1% 0-10V Dimming

SS General Illumination Cylinders

Designed on the popular SS downlighting series, SS cylinders set a new standard for efficiency and performance. Engineered for a variety of commercial environments, these cylinders provide unparalleled value for general illumination.

Top Features

- High efficacy of up to 96 lm/W
- Deep regressed LED provides comfortable illumination
- Tunable White and Warm Dim options available

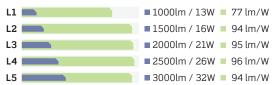
Dimming Options

- Standard 0-10V at 1%
- eldoLED 0-10V at 0.1% or 1%
- Lutron EcoSystem at 1% or 5%
- Lutron Hi-Lume at 1%
- eldoLED DALI at 0.1% or 1%
- DMX512 RDM at 0.1%

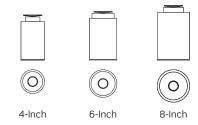
Mounting Types

- Aircraft Cable: 144" Cable Length
- Pendant: 12", 18", 24", 36", 48" & 96" Lengths
- Wall Mount
- Surface Mount

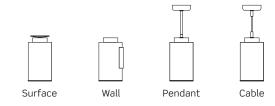




Aperture Sizes



Mounting Options



Cylinder Finishes

White	Black	Silver

Trim Finishes



SS4G3C

4" LED Cylinder



SS6G3C 6" LED Cylinder



SS8G3C 8" LED Cylinder



3 Step 82 CRI Binning 2700K to 4000K

Intense Lighting 3340 E. La Palma Ave. Anaheim, CA 92806

tel 714 630-9877 fax 714 630-9883

info@intenselighting.com www.intenselighting.com

A Leviton Company www.leviton.com

Printed in the U.S.A ©2017. Intense Lighting, LLC. All Rights Reserved.

INT0317-CYL-1