# **Installation Instructions**

MX LED Flat Frame Downlight Housing

#### A WARNING

Risk of electrical shock. Disconnect power before servicing or installing luminaire.

## A WARNING

Risk of injury or damage. Luminaire will fail if not installed properly. Follow installation instructions.

### **WARNING**

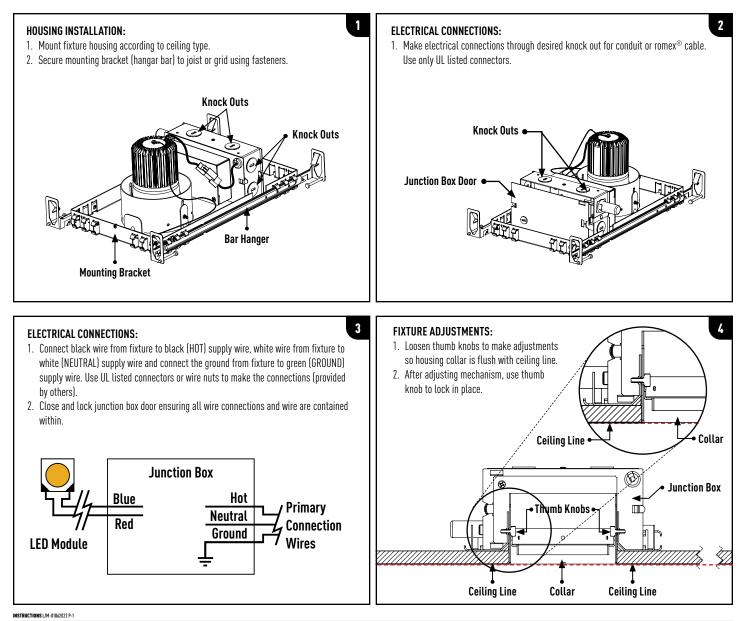
Risk of injury. Wear safety glasses and gloves during installation and servicing. Allow ample time to cool before handling.

#### **IMPORTANT SAFETY INSTRUCTIONS**

•

- Read all installation instructions before installing. It is important to save these instructions.
  - Only install and connect LED module with power disconnected at the circuit breaker. Hot plugging, or connecting the module with power on, could damage the LEDs and is not covered by warranty.
- Connectors on modules and approved housings are keyed for specific voltage combinations; do not force or attempt to bypass connectors.
  - Observe and follow all label information and instructions regarding dry, damp and wet location listings, proper Intense LED module, warnings of installation near combustible materials and/or insulation.
- TURN OFF POWER AT CIRCUIT BREAKER BEFORE ATTEMPTING TO INSTALL OR PERFORM MAINTENANCE ON THE FIXTURES.
- Be sure to connect ground wire to prevent electric shock or other potential hazards.
- The product must be installed in a manner consistent with the intended use and in compliance with the national electrical codes and local codes by a person familiar with the construction and operation of the product and the hazards involved.
- Do not block the trim aperture as this may cause unsafe operating conditions.
- WARNING: RISK OF FIRE. Non-IC fixture requires that insulation must be kept at least 3" away from all sides of the fixture. Minimum of 90°C supply conductors. Consult a qualified electrician before installation.

**WARNING:** Use only Intense Lighting trims listed for use with this fixture. Use of trims other than those listed by Intense Lighting is a violation of N.E.C 110-3(B) and voids all warranties.

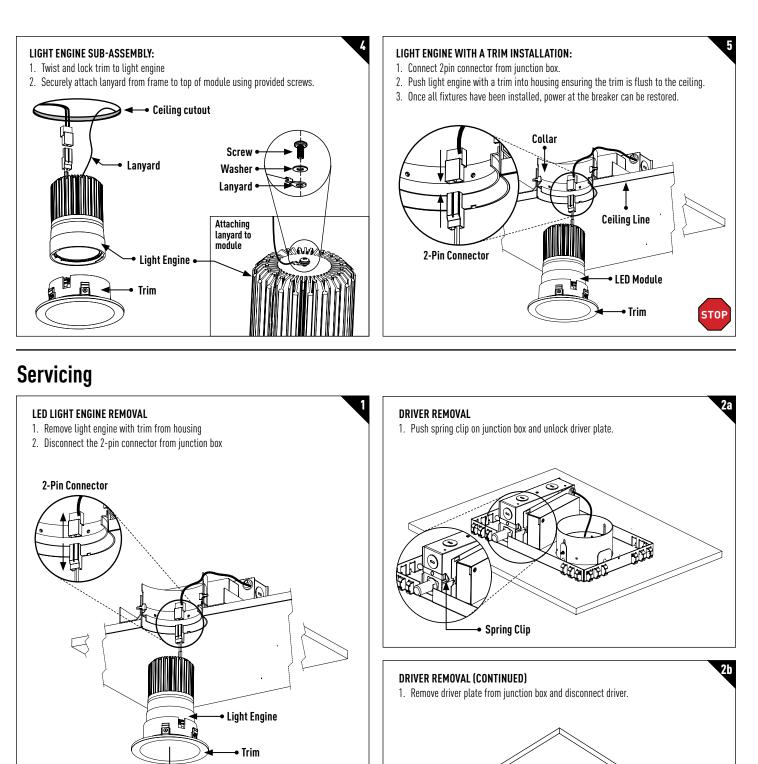


INTENSE LIGHTING | 3340 E La Palma Ave, Anaheim, CA 92806 | tel 714 630-9877 | fax 714 630-9883

For Intense Lighting's limited product warranty, go to www.intenselighting.com. For a printed copy of the warranty, you may call 800 961-5321. © 2022 Intense Lighting, LLC. All rights reserved. Note: This document is subject to change without notice. intense

# **Installation Instructions**

MX LED Flat Frame Downlight Housing





STOF

INSTRUCTIONS L/M-01062022 P-2

INTENSE LIGHTING | 3340 E La Palma Ave, Anaheim, CA 92806 | tel 714 630-9877 | fax 714 630-9883 For Intense Lighting's limited product warranty, go to www.intenselighting.com. For a printed copy of the warranty, you may call 800 961-5321. © 2022 Intense Lighting, LLC. All rights reserved. Note: This document is subject to change without notice.

# WIRING & DIMMING COMPATIBILITY

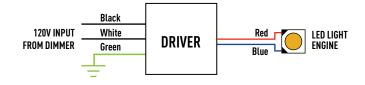
For use with all Intense Lighting product with supported dimming options. Please check configuration of product for correct dimming protocol.

# Phase Dimming or Lutron® LTEA2W Hi-Lume 2-Wire

- 120V Only
- Forward 1% / Reverse 5%

#### COMPATIBLE DIMMERS

<u>Product</u>	<u>Part Number(s)</u>	<u>Type</u>
Leviton	IPE04	Reverse
Leviton	IPI06-1LZ	Forward
Leviton	6633-P	Forward
Lutron	DVELV300P	Reverse
Lutron	DVCL-153P	Forward
Lutron	S600P	Forward
Cooper	DLC03P	Forward
Cooper	DAL06P	Forward



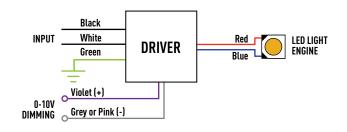
## 0-10V Dimming

- 120V or 277V
- Dims down to 1% or 0.1% light output
- Consult dimming manufacturer for installation instructions and power packs

#### COMPATIBLE DIMMERS

Manufacturer	Part Number(s)
manuracturer	

Manufacturer	
HUNT	PS-010-IV-120V, PS-010-WH-120V, PS-010-3W-IV-120, PS-010-3W-WH-120V,
	PS-010-IV-277V, PS-010-WH-277V, PS-010-3W-IV-277V, PS-010-3W-WH-277V,
	FD-010: PS-IFC-010-IV, PS-IFC-010-WH-120/277V, FD-010: PS-IFC-010-3W-IV,
	PS-IFC-010-3W-WH-120/277V, FD-010-120V, FD-010-277V
Leviton	Leviton Centura Fluorescent Control System, IllumaTech™ IP7 Series, DPSPE-212
Lightolier	ZP600FAM120, MP1500FAM120, V2000FAMU
Lithonia	LEQ BC, LEQ LVBC, SLD LVBC, SQ1DC
Lutron	DVTV, NTFTV
Synergy	ISD BC 120/277

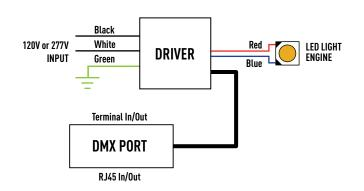


# Lutron<sup>®</sup> LDE1 Hi-Lume EcoSystem

ECOSYSTEM Black 120V or 277V CONTROLS White Red LED LIGHT • Dims down to 1% DRIVER (BY OTHERS) ENGINE Green - Consult dimming manufacturer for installation instructions Blue **COMPATIBLE DIMMERS** Violet/White (E1) **Product** Part Number(s) EcoSystem CS-1L-WM, CS-2L-WM, CS-1L-CM, CS-2L-CM, ECOSYSTEM BUS Violet (E2) EcoSystem ESN, Grafik Eye QS with EcoSystem, Quantum

### DMX512 RDM (Downlights with RJ45)

- 120V or 277V
- Dims Down to 0.1% Light Output
- RDM Channel Programmable



INSTRUCTIONS L/M-01062022 P-3



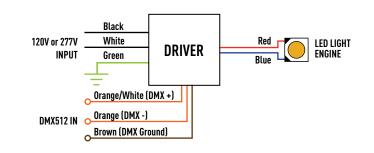


# WIRING & DIMMING COMPATIBILITY

For use with all Intense Lighting product with supported dimming options. Please check configuration of product for correct dimming protocol.

# DMX512 RDM (Cylinders without RJ45)

- 120V or 277V
- Dims Down to 0.1% Light Output
- RDM Channel Programmable

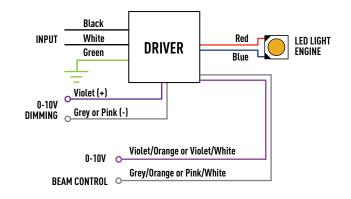


## 0-10V With Dynamic Beam

- 120V or 277V
- Dims down to 1% or 0.1% light output
- Consult dimming manufacturer for installation instructions and power packs

#### **COMPATIBLE DIMMERS**

<u>Manufacturer</u>	<u>Part Number(s)</u>
HUNT	PS-010-IV-120V, PS-010-WH-120V, PS-010-3W-IV-120, PS-010-3W-WH-120V,
	PS-010-IV-277V, PS-010-WH-277V, PS-010-3W-IV-277V, PS-010-3W-WH-277V,
	FD-010: PS-IFC-010-IV, PS-IFC-010-WH-120/277V, FD-010: PS-IFC-010-3W-IV,
	PS-IFC-010-3W-WH-120/277V, FD-010-120V, FD-010-277V
Leviton	Leviton Centura Fluorescent Control System, IllumaTech™ IP7 Series, DPSPE-212
Lightolier	ZP600FAM120, MP1500FAM120, V2000FAMU
Lithonia	LEQ BC, LEQ LVBC, SLD LVBC, SQ1DC
Lutron	DVTV, NTFTV
Synergy	ISD BC 120/277



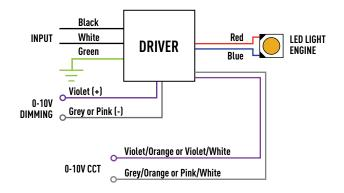
## 0-10V With Tunable White



- Dims down to 1% or 0.1% light output
- Consult dimming manufacturer for installation instructions and power packs

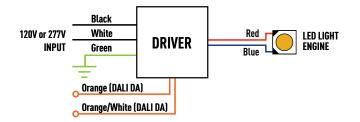
#### **COMPATIBLE DIMMERS**

<u>Manufacturer</u>	Part Number(s)	
HUNT	PS-010-IV-120V, PS-010-WH-120V, PS-010-3W-IV-120, PS-010-3W-WH-120V,	
	PS-010-IV-277V, PS-010-WH-277V, PS-010-3W-IV-277V, PS-010-3W-WH-277V,	
	FD-010: PS-IFC-010-IV, PS-IFC-010-WH-120/277V, FD-010: PS-IFC-010-3W-IV,	
	PS-IFC-010-3W-WH-120/277V, FD-010-120V, FD-010-277V	
Leviton	Leviton Centura Fluorescent Control System, IllumaTech™ IP7 Series, DPSPE-212	
Lightolier	ZP600FAM120, MP1500FAM120, V2000FAMU	
Lithonia	LEQ BC, LEQ LVBC, SLD LVBC, SQ1DC	
Lutron	DVTV, NTFTV	
Synergy	ISD BC 120/277	



### **DALI With Tunable White**

- 120V or 277V
- Dims down to 0.1%



INSTRUCTIONS L/M-01062022 P-4

