GD4WR / IRW400

4" Gravity LED Wall Wash

ELECTRICAL DATA: (Data Based On 3000K/82CRI Configuration)

LED Light Engine	Nominal Delivered Lumens *	System Wattage **	Efficacy	LED Light Engine	Nominal Delivered Lumens *	System Wattage **	Efficacy
L1	1100lm	19W	58 lm/W	L4	2600lm	46W	57 lm/W
L2	1400lm	24W	58 lm/W	L5	2900lm	56W	52 lm/W
L3	2000lm	34W	59 lm/W				

^{*} Delivered lumen output will vary depending on CCT, CRI, optic and reflector finish. | ** System Wattage include driver and LED Module consumption.

FEATURES

- High performance wall wash provides even illumination
- Fixed collar accepts up to 1 1/4" ceiling via hanger bar notches

LED LIGHT ENGINE

- 82/92 CRI at 2700K, 3000K, 3500K & 4000K with 2 Step MacAdam (2 SDCM)
- Rated life of >50,000 hours L70 based on LED testing per LM-80-08 and projected values using IESNA TM21-11

DIMMING

- Phase Dimming 120V only, Forward 1% / Reverse 5%
- 0-10V Dimming 1%
- EldoLED 0-10V 0.1% or 1%
- Lutron® LDE1 Hi-Lume 1% EcoSystem LED driver with Soft-on, Fade-to-Black dimming technology
- DMX512 RDM 0.1%

FRAME CONSTRUCTION

Constructed from 16 and 18 gauge heavy duty powder coated cold rolled steel frame with a large access junction box. ETL listed for through wiring. LED light engine and driver are accessible from above or below ceiling.

ELECTRICAL SYSTEM (120V OR 277V)

- 120V/277V Power factor >.9, 50/60Hz (347V available, consult factory for options.)
- This product complies with IEEE C62.41 for surge endurance up to 2.5KV. Additional surge protection recommended. Damage from power surge LISTING / WARRANTY is not covered by warranty.

REFLECTOR

Subtle diffuse spread lens provides uniform illumination and distribution. Specification grade reflector with 1.5mm thickness. Reflector available in haze, white, clear or black finish. Consult factory for other colors. Architectural, discrete polished self flange standard. Optional painted white flange is available.

INSTALLATION

The luminaire is type Non-IC. Insulation must be kept at a minimum of 3" away from fixture. Accommodates ceiling thickness from 1/2" to 1 1/4". Universal mounting brackets included. Compatible with C-channel, flat bar, wood joist bar hanger and EMT. Bar hangers must be ordered separately. C-channel is recommended for T-bar ceilings. Max. ambient temperature: 95°F (35°C).

EMERGENCY BACKUP

Remote test switch included. External battery operates LED load of up to 7W at a minimum of 300 lumens for 90 minutes (EM7), or 20W at a minimum of 800 lumens for 90 minutes (EM20).

- ETL Listed to US and Canadian standards for damp locations
- 5-Year Intense LED Limited Warranty









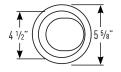
CATALOG

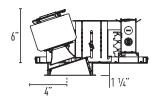
NUMBER

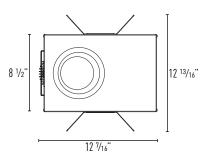
TYPE

NAME

NOTES







Housing Part Number: (Example: GD4WRL230-D101EM7)

Housing	Wattage	CCT / CRI	Dimming		Voltage		Options	
GD4WR	L1 (19W) L2 (24W) L3 (34W) L4 (46W) L5 (56W)	27 (2700K/82 CRI) 279 (2700K/92 CRI) 30 (3000K/82 CRI) 309 (3000K/92 CRI) 35 (3500K/92 CRI) 359 (3500K/92 CRI)	-DIM¹ -D101 -ED10V1 -ED10V01 -LUT -DMXR	(Phase Dimming) (0-10V Dimming 1%) (eldoLED 0-10V 1%) (eldoLED 0-10V 0.1%) (Lutron® LDE1 EcoSystem 1%) (DMX512 RDM 0.1%)	blank 27 34 ²	(120V) (277V) (347V)		[7W Emergency Backup <u>IOTA part #ILB-CP07-A</u>] [20W Emergency Backup w/ Remote Test Switch <u>IOTA ILB-CP20-HE-S</u>]
		40 (4000K / 82 CRI)	Dina	(BTINO12 RBTT 0.170)				

Reflector Part Number: (Example: IRW400HZ-SF)

Reflector	Reflecto	r Finish	Trim					
IRW400	HZ	(Haze)	-SF	(Self Flanged)				
	W	(White)	-SFW ³	(Self Flanged White)				
	C	(Clear)						
	B ^{2,3}	(Black)						

409 (4000K / 92 CRI)

Accessories

I100 (C-Channel Bar Hangers) 1200 (Flat Bar Hangers) 1400 (Wood Joist Bar Hangers)

Notes:

- 1. Available in 120V only
- Consult factory for lead times
- 3. Self Flanged White (-SFW) not available with White or Black Reflector Finish



GD4WR / IRW400

4" Gravity LED Wall Wash

JOB NAME	CATALOG NUMBER	
NOTES	TYPE	

GD4WRL130 / IRW400HZ

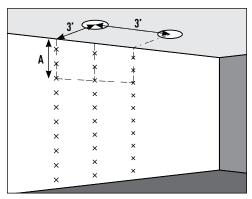
Report #: ILL-07208016-01.4 Reflector Finish: Haze Luminaire Watts: 19W Luminaire Lumens: 1142lm Lumens Per Watt: 60 Color Temperature: 3000K Color Rendering Index: 82

Emergency Multipliers:

7W Emergency (x 0.60) 20W Emergency (x 1.66)

(A) Distance	3' From Wall On 3' Centers			3' From Wall On 4' Centers			4' From Wall On 4' Centers		
From Ceiling		3'	—		4'	-		4'	-
1'	7	5	7	6	3	6	2	1	2
2'	25	23	25	21	15	21	9	8	9
3'	30	30	30	24	22	24	16	15	16
4'	26	26	26	20	20	20	17	17	17
5'	20	20	20	16	16	16	15	16	15
6'	15	15	15	12	12	12	13	13	13
7'	11	12	11	9	10	9	11	11	11
8'	9	9	9	7	7	7	9	9	9
9'	7	7	7	6	6	6	7	7	7
10'	5	5	5	5	5	5	6	6	6

Example: Two luminaires located 3' from wall and spaced 3' on center, the illumination on the wall 3' down from ceiling will be 9fc beneath units and 12fc between units



GD4WRL230 / IRW400HZ

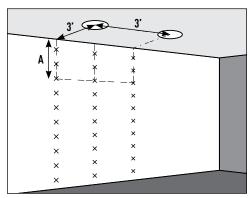
Report #: ILL-07208016-01.3 Reflector Finish: Haze Luminaire Watts: 24W Luminaire Lumens: 1416lm Lumens Per Watt: 59 Color Temperature: 3000K Color Rendering Index: 82

Emergency Multipliers:

7W Emergency (x 0.30) 20W Emergency (x 0.83)

(A) Distance	3' From Wall On 3' Centers			3' From Wall On 4' Centers			4' From Wall On 4' Centers		
From Ceiling		3'	—		4'	-		4'	-
1'	8	6	8	7	4	7	2	1	2
2'	31	30	31	27	19	27	12	10	12
3'	37	37	37	30	27	30	19	19	19
4'	32	32	32	25	25	25	21	21	21
5'	25	25	25	20	20	20	19	19	19
6'	19	19	19	15	15	15	16	16	16
7'	14	14	14	12	12	12	13	13	13
8'	11	11	11	9	9	9	11	11	11
9'	8	8	8	7	7	7	9	9	9
10'	6	7	6	6	6	6	7	7	7

Example: Two luminaires located 3' from wall and spaced 3' on center, the illumination on the wall 3' down from ceiling will be 19fc beneath units and 24fc between units



GD4WRL330 / IRW400HZ

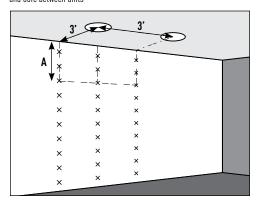
Report #: ILL-07208016-01.2 Reflector Finish: Haze Luminaire Watts: 34W Luminaire Lumens: 1995lm Lumens Per Watt: 59 Color Temperature: 3000K Color Rendering Index: 82

Emergency Multipliers:

7W Emergency (x 0.21) 20W Emergency (x 0.59)

(A) Distance	3' From Wall On 3' Centers			3' From Wall On 4' Centers			4' From Wall On 4' Centers		
From Ceiling		3'	—		4'			4'	
1'	12	9	12	11	5	11	3	2	3
2'	44	41	44	37	27	37	17	14	17
3'	52	53	52	42	38	42	27	26	27
4'	45	46	45	35	35	35	30	30	30
5'	35	36	35	28	28	28	27	27	27
6'	26	27	26	21	22	21	23	23	23
7'	20	20	20	16	17	16	18	19	18
8'	15	15	15	13	13	13	15	15	15
9'	12	12	12	10	10	10	12	12	12
10'	9	9	9	8	8	8	10	10	10

Example: Two luminaires located 3' from wall and spaced 3' on center, the illumination on the wall 3' down from ceiling will be 26fc beneath units and 33fc between units



CCT / CRI Multipliers: 2700K / 82 CRI (x 0.95); 2700K / 92 CRI (x 0.79); 3000K / 82 CRI (x 1.00); 3000K / 92 CRI (x 0.82); 3500K / 82 CRI (x 1.02); 4000K / 82 CRI (x 0.85); 4000K / 92 CRI (x 0.88)



GD4WR / IRW400

4" Gravity LED Wall Wash

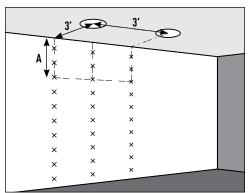
JOB NAME	CATALOG NUMBER	
NOTES	TYPE	

GD4WRL430 / IRW400HZ

Report #: ILL-07208016-01.1 Reflector Finish: Haze Luminaire Watts: 46W Luminaire Lumens: 2559lm Lumens Per Watt: 56 Color Temperature: 3000K Color Rendering Index: 82

(A) Distance	3' From Wall On 3' Centers			3' From Wall On 4' Centers			4' From Wall On 4' Centers		
From Ceiling		3'	-		4'	-		4'	-
1'	15	11	15	13	7	13	4	2	4
2'	57	52	57	48	34	48	21	18	21
3'	67	68	67	53	49	53	35	33	35
4'	58	59	58	45	45	45	38	38	38
5'	45	46	45	35	36	35	34	35	34
6'	34	35	34	27	28	27	29	29	29
7'	25	26	25	21	21	21	24	24	24
8'	19	20	19	16	17	16	19	19	19
9'	15	15	15	13	13	13	15	16	15
10'	12	12	12	10	10	10	12	13	12

Example: Two luminaires located 3' from wall and spaced 3' on center, the illumination on the wall 3' down from ceiling will be 34fc beneath units and 44fc between units



CCT / CRI Multipliers: 2700K / 82 CRI (x 0.95); 2700K / 92 CRI (x 0.79); 3000K / 82 CRI (x 1.00); 3000K / 92 CRI (x 0.82); 3500K / 82 CRI (x 1.02); 4000K / 82 CRI (x 0.85); 4000K / 92 CRI (x 0.88)

