# MR16-MXDSTL

## 3.5" MX MR16 Square Trimless Pinhole

Catalog Number	Lamp Type	Socket Type	Maximum Wattage
MXT-STLx306-GU53	12V MR16	GU5.3	15W LED / 20W Halogen
MXT-STLx306-GU10	120V MR16	GU10	15W LED / 20W Halogen

Catalog Number	Lamp Type	Socket Type	Maximum Wattage
MXT-STLx306-GU53	12V MR16	GU5.3	15W LED / 20W Halogen
MXT-STLx306-GU10	120V MR16	GU10	15W LED / 20W Halogen

#### LAMP (ORDERED SEPARATELY)

- 12V MR16 GU5.3 LED 15W max. accommodates lamp diameter up to 1.97" (50.1mm) and MOL of 1.83" (46.4mm)
- 12V MR16 GU5.3 Halogen 20W max. (must use MR16 with front cover glass) - lamp diameter up to 1.97" and MOL of 1.83"
- 120V MR16 GU10 LED 15W max. accommodates lamp diameter up to 1.97" (50.1mm) and MOL of 2.18" (55.3mm)
- 120V MR16 GU10 Halogen 20W max. accommodates lamp diameter up to 1.97" (50.1mm) and MOL of 2.18" (55.3mm)

#### **ELECTRICAL SYSTEM**

- Power factor >.9, 50/60Hz
- Multiple electronic transformers available, dimming on 120V
- This product complies with IEEE C62.41 for surge endurance up to 2.5KV. Additional surge protection recommended. Damage from power surge is not covered by warranty.

#### TRANSFORMERS (Check LED compatibility with lamp manufacturer):

- NT GU10 without transformer with 120V input (20W max.)
- T1 Hatch RS12-15(X)-LED 120V input/12V output 15W max., no minimum load
- T2 Hatch RS12-60(X) 120V input/12V output 20W max., no minimum load
- T3 Hatch RS12-80-277(X) 277V input/12V output 20W max., minimum load 10W (not recommended for LED)

Heavy duty black powder coated 18 gauge steel frame. Standard plaster frame accommodates 5/8" ceiling thickness. Extended collar options available for ceilings up to 1" or 2" thick, must specify.

#### TRIM SPECIFICATION

High quality trims are die-cast using A380 aluminum and finished with durable powder coat available in multiple finishes, black interior standard. Trims available in 1 1/2" regress for greater visual comfort or 1/2" regress for consistent look throughout space.

#### INSTALLATION

Housing types include IC Air-Tight or Non-IC Rated (must specify). Non-IC rated housings must be kept at a minimum of 3" away from insulation. Butterfly brackets are compatible with adjustable bar hangers (14"-25") and EMT. Bar hangers must be ordered separately. Consult lamp manufacturer for maximum ambient temperature.

#### **ACCESSORIES**

Luminaire will accommodate (2) accessories, accessory holder required, see page 2.

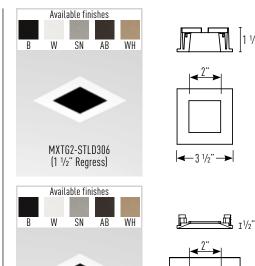
#### LISTINGS

- ETL Listed to US and Canadian standards for damp locations
- (-AIC Only) Air Tight Certified ASTM E283
- (-AIC Only) ETL listed for direct contact w/insulation





#### CATALOG NAME NUMBER NOTES TYPE



MXTG2-STLR306

(1/2" Regress)

Housing dimensions are on Page 2

- 4 <sup>1</sup>/<sub>2</sub>"

#### Housing Part Number (Example: MR16-MXDSTL-ICT1)

Housing	Installation Type	Ceiling Thickness	Transformer	Options	
MR16-MXDSTL	-NC (Non-IC) -IC (Air-Tight IC)	blank (5/8") EC1 (1") EC2 (2")	NT (GU10 120V No Transformer) T1 (120V/12V RS12-15X-LED) T2 (120V/12V RS12-60X) T3 (277V/12V RS12-80X)		(Flat Bar Hangers) (Wood Joist Bar Hangers)

#### Trim Part Number (Example: MXT-STLD306W-GU53)

Trim	Finish		Base Type	
MXT-STLD306	В	(Black)	-GU53	(12V MR16)
(1½" Regress)	W	(White)	-GU10	(120V MR16)
MXT-STLR306	SN	(Satin Nickel)		
(1/2" Regress)	AB	(Antique Bronze)		
Ü	WH	(Wheat)		

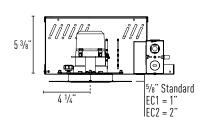
MX DOWNLIGHT L/M-076:20 P-29

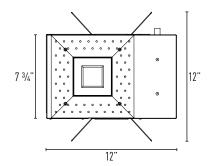
# MR16-MXDSTL

3.5" MX MR16 Square Trimless Pinhole

JOB NAME	CATALOG NUMBER	
NOTES	TYPE	

#### **NON-IC & AIR TIGHT IC DIMENSIONS**





Ceiling Cut Out: 4 1/8" x 4 1/8"

#### **ACCESSORIES**

Luminaire will accommodate (2) accessories, accessory holder required.

### INSTALLATION

- 1. Remove module from channel and disconnect quick connect.
- 2. Rotate release cap by turning counter clockwise. Remove two screws on release cap to remove integral sleeve.
- 3. Install accessories into accessory holder and replace accessory holder's retaining clip.
- 4. Place accessory holder and accessory against release cap and replace integral sleeve with two screws.
- 5. Replace release cap.

#### Accessories

LH47	(Accessory Holder, Black)
<b>LH47W</b> (Accessory Holder, Whi	
PFLMB-47	(Hex Louver, Black)
PFL1-47	(Prismatic Spread Lens)
PFL2-47	(Linear Spread Lens)
PFL4-47	(Soft Focus Lens)

